



Twin needle lock stitcher

TN-840A Series

Twin needle lock stitcher with large hook

TN-870A Series

- Quieter operation
- Easier maintenance and operation
- Recirculating lubrication prevents oil staining
- Switching the machine to needle feed or drop feed (-C□□)

Twin needle lock stitcher with thread trimmer

TN-840B Series

Twin needle lock stitcher with large hook and thread trimmer

TN-870B Series



TN-845B-403

Excellent thread tightening without unbalance in the left and right seam

Thread tension ensures excellent thread tightening

Beautiful seams can be obtained with no unbalance in either the left and right seam widths or the thread tightening. Independently-operating thread take-up springs make finer adjustments to thread tension possible.



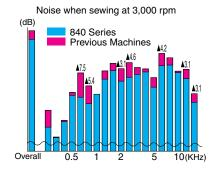
Stable thread trimming

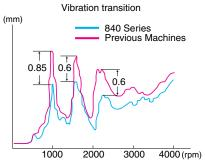
A high-performance thread trimming mechanism has been adopted, thus ensuring clean thread trimming at all times and guaranteeing smooth sewing and increased productivity by eliminating any problems at the sewing.



Quieter operation

A reduction in the weight of the thread take-up has provided more balanced rotation for the upper shaft, with the aim of overall prevention of machine noise and vibration.






Easy operation

Easy gauge replacement work

Tightening of the rotary hook base screws can be accomplished simply by inserting a screwdriver between the oil pan and the table.



Convenient window for checking bobbin winding amount

The amount of thread remaining on the bobbin can be seen at a glance, relieving the operator of worries about bobbin thread shortages and letting them concentrate on their work.



Easy adjustment

The feed rock shaft has been separated into two parts to make adjustment of the feed dog position easier. And a plate-type opener has been adopted so that the opener clearance can be more easily adjusted.



Simplifying the setting up the machine

The knee lifter bracket has been incorporated into the oil pan.

Recirculating lubrication prevents oil staining

Clean oil can be supplied at all times

The unused oil in the rotary hook base is taken and returned to the oil tank by the lower shaft plunger pump.

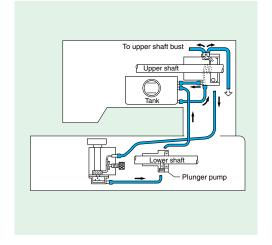
With the adoption of the tank lubrication system, oil from the oscillating system will not enter the tank and free of dust.

Prevents staining of the fabric from oil

Because all oil is supplied from the tank, no oil collects in the oil pan.

Reducing the number of times that oil needs to be replenished

The oil that was previously discarded is taken from the rotary hook base, conserving oil.



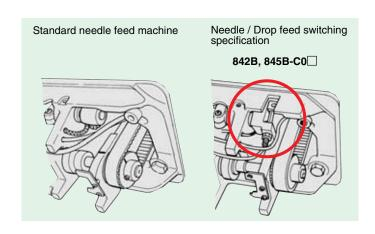
Switching the machine to needle feed or drop feed (-C□□)

Simple feed switching

The feed method can be switched from needle feed to drop feed or vice versa in accordance with the fabric being sewn, simply by changing the positions of the feed mechanism parts replacing the gauge parts.

Extremely useful for sewing light fabrics and undergarments

The machine parts enable low presser foot pressures and low thread tensions.



Specifications

A needle feed sewing machine which is completely free from any unevenness in material feed and material puckering: suitable for fancy stitching for jeans, etc.

Twin needle needle feed lock stitcher





	Quick back device	Needle/Drop feed switching	Built-in synchronizer			Application
0	_	-	-		3	Medium materials
1	*	_	-		5	Heavy materials
2	_	0	-		F	Foundation
3	* 0	0	_	*	FO	R -0□F only.

Spec.	Needle	Max. stitch length	Presser foot height	Max. sewing speed
00F	DP×5#11	4mm	(presser bar lifter) 7mm (knee lifter) 13mm	4,000 rpm
01F	DP×5#11	4mm	(presser bar lifter) 7mm (knee lifter) 13mm	4,000 rpm
02F	DP×5#11	4mm	(presser bar lifter) 7mm (knee lifter) 13mm	4,000 rpm
03F	DP×5#11	4mm	(presser bar lifter) 7mm (knee lifter) 13mm	4,000 rpm
003	DP×5#14	4mm	(presser bar lifter) 7mm (knee lifter) 13mm	4,000 rpm
005	DP×5#22	4mm	(presser bar lifter) 7mm (knee lifter) 13mm	3,000 rpm

Twin needle needle feed lock stitcher with thread trimmer

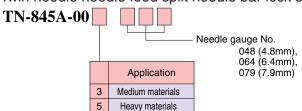
TN-842B-	0				Application	
		loon	llo gougo No	3	Medium materials	
			lle gauge No. 18 (4.8mm)	5	Heavy materials	
			64 (6.4mm)	F	Foundation	
Thread trimmer (Quick back device	k	Thread wiper			

	_			64 (6.4mm)	Foundation
		Thread trimmer	Quick back device	Thread wiper	
	1	0	_	-	
-	4	0	0	0	
9	9	0	0	0	Solenoid type presser foot lifter
(2	0	0	0	Needle/Drop feed switching

Spec.	Needle	Max. stitch length	Presser foot height	Max. sewing speed
105	DP×5#22	5mm	(presser bar lifter) 7mm (knee lifter) 10mm	3,000 rpm
403	DP×5#14	4mm	(presser bar lifter) 7mm (knee lifter) 10mm	4,000 rpm
405	DP×5#22	5mm	(presser bar lifter) 7mm (knee lifter) 10mm	3,000 rpm
903	DP×5#14	4mm	(presser bar lifter) 7mm (Auto.) 8mm	4,000 rpm
905	DP×5#22	5mm	(presser bar lifter) 7mm (Auto.) 8mm	3,000 rpm
C0F	DP×5#11	4mm	(presser bar lifter) 7mm (Auto.) 8mm	4,000 rpm

A needle feed sewing machine with outstanding flexibility for corner stitching. Sewing operation can also be changed to differential sewing simply by moving a lever.

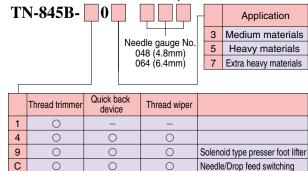
Twin needle needle feed split needle bar lock stitcher



7 Extra heavy materials

				111-0430-403	
Spec.	Needle	Max. stitch length	Presser foot height	Max. sewing speed	
003	DP×5#11	5mm	(presser bar lifter) 7mm (knee lifter) 13mm	3,000 rpm	
005	DP×5#14	5mm	(presser bar lifter) 7mm (knee lifter) 13mm	3,000 rpm	
007	DP×17#22	5mm	(presser har lifter) 7mm (knee lifter) 13mm	3 000 rpm	

Twin needle needle feed split needle bar lock stitcher with thread trimmer



Spec.	Needle	Max. stitch length	Presser foot height	Max. sewing speed
103	DP×5#14	5mm	(presser bar lifter) 7mm (knee lifter) 10mm	3,000 rpm
105	DP×5#22	5mm	(presser bar lifter) 7mm (knee lifter) 10mm	3,000 rpm
403	DP×5#14	5mm	(presser bar lifter) 7mm (knee lifter) 10mm	3,000 rpm
405	DP×5#22	5mm	(presser bar lifter) 7mm (knee lifter) 10mm	3,000 rpm
407	DP×17#22	5mm	(presser bar lifter) 7mm (knee lifter) 10mm	3,000 rpm
903	DP×5#14	5mm	(presser bar lifter) 7mm (Auto.) 8mm	3,000 rpm
905	DP×5#22	5mm	(presser bar lifter) 7mm (Auto.) 8mm	3,000 rpm
907	DP×17#22	5mm	(presser bar lifter) 7mm (Auto.) 8mm	3,000 rpm

Applications

Main applications

Shirts, trench coats, ladies' undergarments, jeans,

Main sewing processes

Shirt front stitches, cuff stitches, collar stitches, pocket flap stitches, back center stitches, shoulder strap stitches for trench coats, sleeve strap stitches, pocket seaming, pocket close seaming, brassiere cup stitches, front stitches for jeans, leg seams for jeans









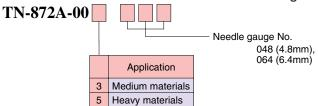




Specifications (Large hook)

This needle feed sewing machine is equipped with a large size hook. It is ideal for a wide range of sewing requirements, from medium to heavy materials.

Twin needle needle feed lock stitcher with large hook





3,000 rpm

(presser bar lifter)7mm (knee lifter) 13mm

Twin needle needle feed lock stitcher with large hook and thread trimmer TN 973D

IT	N-8/2B-	Need	le gauge No.	064 (6.4mm)	
	Thread trimmer	Quick back device	Thread wiper		
1			\cap		

		Application	ו	
3	Me	edium mate	rials	
5	Нє	avy materi	als	
0		Mandle	Max.	D

Max.

stitch length

7mm

7mm

Spec.

003

005

Needle

DP×5#14

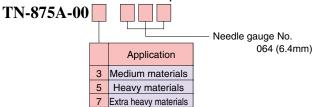
DP×5#22

Spec.	Needle	Max. stitch length	Presser foot height	Max. sewing speed
403	DP×5#14	7mm	(presser bar lifter)7mm (knee lifter) 10mm	3,000 rpm
405	DP×5#22	7mm	(presser bar lifter)7mm (knee lifter) 10mm	3,000 rpm
903	DP×5#14	7mm	(presser bar lifter)7mm (Auto.) 8mm	3,000 rpm
905	DP×5#22	7mm	(presser bar lifter)7mm (Auto.) 8mm	3,000 rpm

A large size hook used for corner stitching, especially suited to heavy material, eliminating uneven tension to provide a fine finish. Sewing operation can also be changed to differential sewing simply by moving a lever.

Solenoid type presser foot lifter

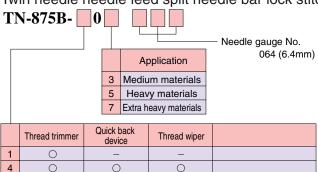
Twin needle needle feed split needle bar lock stitcher with large hook



				TN-875B-403
Spec.	Needle	Max. stitch length	Presser foot height	Max. sewing speed
003	DP×5#14	7mm	(presser bar lifter) 7mm (knee lifter) 13mm	3,000 rpm
005	DP×5#22	7mm	(presser bar lifter) 7mm (knee lifter) 13mm	3,000 rpm
007	DP×17#22	7mm	(presser bar lifter) 7mm (knee lifter) 13mm	3,000 rpm

Twin needle needle feed split needle bar lock stitcher with large hook and thread trimmer

Solenoid type presser foot lifter



Spec.	Needle	stitch length	Presser foot height	sewing speed
105	DP×5#22	7mm	(presser bar lifter) 7mm (knee lifter) 10mm	3,000 rpm
403	DP×5#14	7mm	(presser bar lifter) 7mm (knee lifter) 10mm	3,000 rpm
405	DP×5#22	7mm	(presser bar lifter) 7mm (knee lifter) 10mm	3,000 rpm
407	DP×17#22	7mm	(presser bar lifter) 7mm (knee lifter) 10mm	3,000 rpm
903	DP×5#14	7mm	(presser bar lifter) 7mm (Auto.) 8mm	3,000 rpm
905	DP×5#22	7mm	(presser bar lifter) 7mm (Auto.) 8mm	3,000 rpm
907	DP×17#22	7mm	(presser bar lifter) 7mm (Auto.) 8mm	3,000 rpm

Panel F-100 F-40 F-20

Operation Panels (Optional)

Operation panel is available in 3 types of wide variation such as F-100, F-40 & F-20, which can be selected to be attached according to sewing application required also can be easily exchanged in this variation



ocwing		VNB: VB:	Start backtack
1.	_	c10 ,e'	End backtack
0	unction	ÀBCD	Continuous bac
100	Basic Fu		Correction sewi
346	Ba	-1 <u> + 1</u>	Half stitch
		D	Sewing speed s

Switch

AUTU	Automatic sewing	0	0	0
4/81,81	Start backtack	0	0	0
c10 ,8'	End backtack	0	0	0
à₿Ĉ₽	Continuous backtack	0	0	-
ŧ	Correction sewing	0	0	0
-1 <u> + 1</u>	Half stitch	0	0	0
Θ	Sewing speed setting	0	0	0
\nearrow	Slow start sewing	0	0	0
4-	Needle up stop/ Needle down stop	0	0	0
	^ #1,#1 ¢ 0 #' à \$	ip[o], v End backtack Apc b Continuous backtack i Correction sewing	April of Start backtack End backtack Correction sewing Lit Half stitch Sewing speed setting Needle up stop/	Alpri, ri Start backtack Apri, ri End backtack Apri, ri End backtack Apri, ri End backtack Apri, ri End backtack O Apri, ri End backtack O Apri, ri End

Sv	Switch			F-40	F-20
	i	Normal lock stitch	0	0	0
Sewing	ĮE	Fixed stitch	0	0	0
n Se	€F_E	Name label stitch	0	0	-
Pattern	E	Pleats presser stitch	0	0	-
ď	PATTERN	Pattern stitch	0	-	-
	≫	Automatic thread trimming	0	0	0
ō	<u>+</u>	Automatic presser foot lifting	0	-	-
Setting	BACK	Back stitch	0	-	-
ar S	CONTINUE	Continuous stitch	0	-	-
Pattern	DELETE	Step deletion	0	-	-
-	INSERT	Step insertion	0	-	-
	FREE	Temporarily cancel programming sewing	0	-	-



15-1. Naeshiro-cho, Mizuho-ku, Nagoya 467-8561, Japan, Phone:81-52-824-2177 Fax:81-52-811-7789 http://www.brother.com/ **ARCH SEWING** 215.627.1768 www.archsewing.com