

1-needle, Unison-feed, Lockstitch Machine with a Vertical-axis Large Hook and an Automatic Thread Trimmer (needle thread roll-in and shorter-thread remaining type)

[Gauge for standard]

LU-1520N-7

[Gauge for LU-2200]

LU-1521N-7



LU-1520N-7-0BBAA/XC-E500

Instantaneous change-over device for the alternate vertical movement amount: ${\bf DL}~{\bf device}$

Bobbin thread remaining amount detecting device: **AE-10**

Control panel: XC-E500

Options

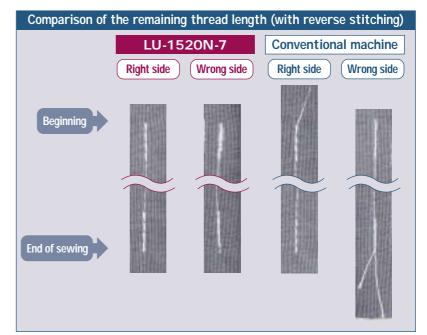
Thread picking is no longer required at the beginning and end of sewing. This is a high-performance machine that is ideally suited to the sewing of car seats.

Thread picking work that has traditionally been required by conventional machines can now be virtually eliminated, thereby drastically increasing productivity.

In addition, jut-out thread problems or accidents in which the material is damaged by scissors during sewing can be prevented. The machine contributes to reduced cost and upgraded quality in the sewing of car seats.

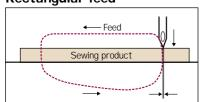
Thread picking is no longer required at the beginning and end of sewing.

- The remaining length of thread at the end of sewing is substantially shortened to approximately 5mm. The machine cuts thread as thick as #5 without fail.
- Even if the needle thread is clamped under the presser foot or walking foot, the machine draws the needle thread onto the underside of the material without fail, leaving no exposed thread on the right side. The needle thread drawn onto the underside of the material can be sewn under the seam.
- The end-of-sewing thread is kept in the seam allowance both at the beginning and end of sewing and does not jut out from the material edge. This function eliminates the need for thread picking. The operator is able to concentrate on sewing work without having to perform thread picking work, thereby dramatically increasing productivity. The frequency of scissor use by the operator is significantly reduced, thereby preventing accidents in which the scissors damage the material.

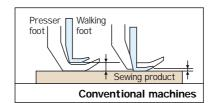


Consistent seam quality.

Rectangular feed



 Compared with the elliptical feed, the rectangular feed helps reduce gathered stitches.



Alternating vertical movement mechanism



- The ratio of alternate vertical movement remains unchanged even when the material thickness changes.
- The newly developed mode of highly rigid rectangular feed guarantees outstanding feed performance. In addition, the ratio between the alternating vertical movements of the walking foot and presser foot remains unchanged even when the material thickness changes. With this feature, the machine sews multilayered parts of the material consistently and without stitch gathering.
- The vertical stroke of the presser foot and walking foot (amount of alternating vertical movement) can be easily changed with the large dial mounted on the top of the machine head. The sewing speed is automatically regulated based on the vertical stroke setting.
 - This ensures ideal sewing conditions at all times.
- The machine is equipped as standard with a mechanism to correct uneven material feed by making-micro adjustments to the bottomfeed.

Excellent operability and maintainability.

- The stitch length can be easily selected with the stitch dial. The machine's enhanced operability features include placement of the bobbin thread winder on the front face of the machine arm, a large handwheel (160mm) and an easy-to-use reverse stitch lever.
- A walking foot mechanism is built into the machine arm to prevent oil from scattering.



AC servomotor/controller SC-380

The SC-380 is provided with many different standard functions, including speed-control, soft-start, automatic reverse stitching with the specified number of stitches, constant-dimension stitching, and overlapped (multi-layered) stitching. These functions ensure sewing performance optimally suited to the material and process.



Control panel that improves functions of the sewing machine (optional)

The XC-E500 is provided with program sewing and a host of other functions that contribute to increased efficiency.



XC-E500

■OPTIONS

 Instantaneous change-over device for the alternate vertical movement amount: DL21 (F kit)

Part No.: GDL-21000FA0

The DL device can be used to instantaneously maximize the alternate vertical movement amount. This device is useful, in particular, in processes for sewing products with many multi-layered parts.

The machine is provided with both a hand switch and knee switch.




Bobbin thread remaining amount detecting device: AE-10 (Kit A)

Part No.: GAE-10000AA0

The bobbin thread remaining-amount detecting device warns the operator with a buzzing sound and lamp indication of the time for bobbin thread replacement. This allows the operator to concentrate on sewing work without concern for the remaining amount of bobbin thread.

Since the device directly detects the bobbin thread amount remaining, cumbersome setting is no longer required regardless of the material, thread and process.





GAUGE

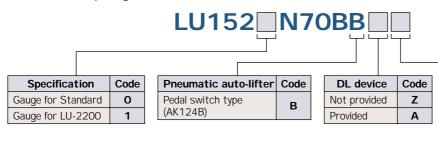
OAUGE				
Application	Part name	Part No.	Remarks	
Gauge for light-weight materials	Feed dog	213-99209	Width 4.5mm, Needle hole 2.2	
Gauge for light-weight materials	Throat plate	213-99605	With no knurl on the top face, groove width 5.0mm	
Toothed gauge	Walking foot	B1470-562-BA0	Width 13mm	
botned gauge	Presser foot	B1525-562-BA0	Width 4.5mm, Needle hole 2.2 (with groove)	

			_	\frown		IC	Λ	 $\overline{}$		
_		_	_		_					
	_		_	\smile		\sim		 \smile	·	_

15PECIFICATIONS				
Model name	LU-1520N-7 LU-1521N-7			
Max. sewing speed	3,000rpm			
Max. stitch length	9mm (Normal/Reverse feed)			
Needle bar stroke	36mm			
Lift of the presser foot	By hand: 9mm / Auto: 16mm			
Auto-lifter	Provided as standard (Pneumatic auto-lifter: AK124B)			
Thread take-up	Slide type			
Alternating vertical movement	1 ~ 6.5mm			
Dial for adjustment of alternating vertical movement	Provided as standard			
Amount of thread remaining	5mm* *It varies depending on the sewing conditions.			
Needle thread roll-in device	Provided as standard			
Bottom-feed micro-adjustment mechanism	Provided as standard			
Hook	Vertical-axis double-capacity hook			
Needle (at the time of delivery)	135 x 17 (Nm160) Nm125 ~ Nm180 or DP x 17(#23) #16 ~ #24			
Thread	#30~#5, B46~B138, Nm=60/3~20/3			
Needle thread tension box	Dual-tension method			
Pitch changing method	By dial			
Bobbin thread winder	Built on the machine head			
Safety mechanism	Provided as standard			
Automatic reverse feed function	Provided as standard			
Lubrication	Automatic			
Lubricating oil	JUKI New Defrix Oil No.2 (equivalent to ISO VG32)			
Distance from needle to machine arm	255mm			
Bed size	517mm × 178mm			
Weight of the machine head	49.5kg			
Compressed air and air consumption	0.5MPa (5kgf/cm²) • 0.3N& /min			
Power requirement	Single-phase 100 ~ 120V, 220 ~ 240V 3-phase 200 ~ 220V, 220 ~ 240V			


WHEN YOU PLACE ORDERS

Please note when placing orders, that the model name should be written as follows:



Option	Code
Not provided	Z
AE-10 (Bobbin thread remaining amount detecting device)	Α

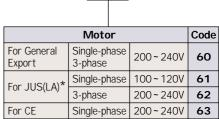
[PSC box/control panel for SC]



303. Not til America and central and 30ath America.	п
	L

C	Code	
Not provided		00000
Control panel dis Instruction manu three different la		E500B
Control panel dis Instruction manu five different land		E500C

[Motor for SC]



^{*} JUS: North America and Central and South America.

• To order, please contact your nearest JUKI distributor.







JUKI CORPORATION HEAD OFFICE
The environmental management system to promote and

the technological and technical research, the development and design of the products in which the environmental impact is considered, the conservation of the energy and resources, and the recycling

the conservation of the energy and resources, and the recycling in the research, development, design, distribution, sale and maintenance service of the industrial sewing machines, household sewing machines and industrial-use robots, etc. and in the purchase, distribution and sale of the household commodities including the healthcare products.



8-2-1, KOKURYO-CHO, CHOFU-SHI, TOKYO 182-8655, JAPAN PHONE: (81) 3-3430-4001 ~ 4 FAX: (81) 3-3430-4909.4914 TELEX: J22967 http://www.juki.com

- $\begin{tabular}{ll} \bigstar Specifications and appearance are subject to change without prior notice for improvement. \end{tabular}$
- * Read the instruction manual before putting the machine into service to ensure safety.
- * This catalog is printed on recycle paper.

INTERNATIONAL SALES H.Q.